

Beureb E.

ICCET 2010

2010 International Conference on

Computer Engineering and Technology

16-18 April 2010

Chengdu, China

Volume **5**

Mechanical and Aerospace Engineering

PROCEEDINGS

7	Latest Research Development of Spacecraft Thermal Control Technology <i>Xiaoling Luo and Meijuan Wang</i>	V5-499
2	A Truly Meshless Model for Analysis of Micro-Stresses in Fibrous Composite Materials <i>Isa Ahmadi and M. M. Aghdam</i>	V5-503
7	A New Truly Meshless Method for Heat Conduction in Solid Structures <i>N. Sheikhy and Isa Ahmadi</i>	V5-508
2	Reinforcement Mechanism of the Deep Buried Piles by Series Model Tests <i>Lei Wenjie, Zheng Yingren, Feng Xia-Ting and Song Ya-Kun</i>	V5-514
2	Study on Typical Architectural Glasses Impacted by Blast <i>Li Lei, An Er-Feng and Yang Jun</i>	V5-518
3	Size Effect on Load Bearing Force of Rubber Isolator with Pre-buckled Struts <i>H. Zhao and M. J. Wang</i>	V5-522
1	Effect of Temperature Increasing on Nanofluid Structure <i>S. Sh. Hosseini, N. M. Adam, Z. Azmi and Abolfazl Ahmadi</i>	V5-527
	Supersonic Flow with Perpendicular Injection of a Hydrogen <i>Yerzhan Belyaev, Aidarkhan Kaltayev and Altynshash Naimanova</i>	V5-531
	Research on Riding Quality of High Speed Train Based on the Rigid-Flexible Coupling Model <i>Yuhua Sun, Dawei Dong, Bing Yan, Yaohui Lu and Limin Zhang</i>	V5-535
	Powder Blowing and Preheating Experiments in Electron Beam Selective Melting <i>Haibo Qi and Li Yang</i>	V5-540
	Parameter Optimization in Magnetic Abrasive Polishing for Magnesium Plate <i>Jae-Seob Kwak and Tae-Kyung Kwak</i>	V5-544
	Displacement Calculation Method of 0° and 90° Winding Angle Circular and Non-circular Cross-section Beam Under Tensile and Bending Loads <i>Sun Jiang and Xiao Qi</i>	V5-548
	Research on Influence of Material Hardness and Cutting Conditions on Serrated Chip Formation during High Speed Machining of AISI 1045 Hardened Steel <i>Chunzheng Duan, Tao Dou and Minjie Wang</i>	V5-552
	Knowledge Fusion Based Product Visual Customization Technology <i>Hua-Lin Yang and Fang Deng</i>	V5-556
	Damage Prediction of A Composite Laminate Under Quasi-Static Indentation Force <i>Xie Zonghong, Bi Ruibo and Zhang Lei</i>	V5-561

Supersonic Flow with Perpendicular Injection of a Hydrogen

Yerzhan Belyaev
Al-Farabi Kazakh National University
KazNU
Almaty, Kazakhstan
erzhan_belyj@mail.ru, turbulch@yahoo.com

Aidarkhan Kaltayev
Al-Farabi Kazakh National University
KazNU
Almaty, Kazakhstan
aidarkhan.kaltayev@kaznu.kz

Altynshash Naimanova
Institute of mathematics, Ministry of education
and Science
Almaty, Kazakhstan
ked@math.kz

Abstract—A computational fluid dynamics code for multispecies, Favre-Averaged Navier-Stokes equations is developed to simulate the turbulent supersonic two-dimensional reacting flow. The explicit ENO scheme (third order of accuracy) has been used to solve the system of equations, and algebraic Baldwin-Lomax's turbulence model to calculate the eddy viscosity coefficient. For the description of processes of reaction of hydrogen the seven chemical reactions Spurr's mechanism is adopted. Computer code was validated by the solution of the two-dimensional chemically reacting supersonic hydrogen-air flow, where the main air flow was entering in the planar channel and hydrogen is injected perpendicularly from the slots of the walls. Influence of boundary conditions for the temperature on the walls on turbulent mixture is investigated.

Keywords - supersonic flow, hydrogen combustion, ENO-scheme, seven chemical reactions mechanism

I. INTRODUCTION

The layer of mixing and combustion length is an important factor in the design of supersonic ramjet (scramjet) engines. The flow field in such devices is very complex. It is known that they are determined by processes of the turbulent fuel-air mixing, chemical reaction, shock waves, separation region ahead of the jet and behind of it. Consequently, the studying of the turbulent reactive flows is of great importance in supersonic combustion. Some of questions of the supersonic flows problem with transverse injection of jets with reactions and without it have been considered in [1-3]. The angle of inclination of the shock waves and separation-region length were found as function of the jet's pressure ratio. The enhancement of mixing have been investigated in [4] by using TVD scheme. Thus, developed computational fluid dynamic code for solution Navier-Stokes equations for supersonic multi-species flow is important task.

The two-dimensional supersonic turbulent flow of multi-component gas, in the presence of cross injection hydrogen from the bottom and top walls of the channel is considered. For convenience of calculation we consider injection stream only from the bottom wall, as show in fig. 1.

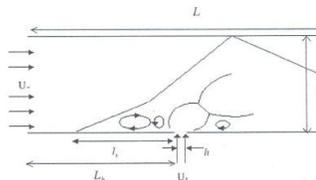


Fig. 1. The flow scheme

II. MATHEMATICAL MODEL

The two-dimensional Favre-averaged Navier-Stokes equations for multi-species flow with chemical reactions is:

$$\frac{\partial \bar{U}}{\partial t} + \frac{\partial (\bar{E} - \bar{E}_v)}{\partial x} + \frac{\partial (\bar{F} - \bar{F}_v)}{\partial z} = \bar{W} \quad (1)$$

here the vector of the dependent variables and the vector fluxes is given as

$$\vec{U} = \begin{pmatrix} \rho \\ \rho u \\ \rho w \\ E_t \\ \rho Y_k \end{pmatrix}, \quad \vec{E} = \begin{pmatrix} \rho u \\ \rho u^2 + p \\ \rho uw \\ (E_t + p)u \\ \rho u Y_k \end{pmatrix}, \quad \vec{F} = \begin{pmatrix} \rho w \\ \rho wv \\ \rho w^2 + p \\ (E_t + p)w \\ \rho w Y_k \end{pmatrix}$$

$$\vec{E}_v = \begin{pmatrix} 0 \\ \tau_{xx} \\ \tau_{zz} \\ u\tau_{xz} + u\tau_{zx} - q_x \\ J_{\omega_k} \end{pmatrix}, \quad \vec{E}_r = \begin{pmatrix} 0 \\ \tau_{xz} \\ \tau_{zz} \\ w\tau_{xz} + w\tau_{zx} - q_z \\ J_{kz} \end{pmatrix}$$

$$\vec{W} = \begin{pmatrix} 0 \\ 0 \\ 0 \\ 0 \\ W_k \cdot \dot{\omega}_k \end{pmatrix}$$

the viscous stresses and thermal conduction and diffusion of species are:

$$\tau_{xx} = \frac{\mu}{Re} \left(2u_x - \frac{2}{3}(u_x + w_x) \right)$$

$$\tau_{zz} = \frac{\mu}{Re} \left(2w_z - \frac{2}{3}(u_x + w_z) \right)$$

$$\tau_{xz} = \tau_{zx} = -\frac{\mu}{Re} (u_x + w_x)$$

$$q_x = \left(\frac{\mu}{Pr Re} \right) \frac{\partial T}{\partial x} + \frac{1}{\gamma_\infty M_\infty^2} \sum_{k=1}^N h_k J_{xk}$$

$$q_z = \left(\frac{\mu}{Pr Re} \right) \frac{\partial T}{\partial z} + \frac{1}{\gamma_\infty M_\infty^2} \sum_{k=1}^N h_k J_{zk}$$

$$J_{xk} = -\frac{\mu}{Sc Re} \frac{\partial Y_k}{\partial x}, \quad J_{zk} = -\frac{\mu}{Sc Re} \frac{\partial Y_k}{\partial z}$$

here Y_k is the mass fraction of k -th species, $\dot{\omega}_k$ - rate of mass production of species, $k=1 \dots N$, where N - number a component of a mix of gases.

The thermal equation for multi-species gas is:

$$p = \frac{\rho T}{\gamma_\infty M_\infty^2 W} \cdot W = \left(\sum_{k=1}^N \frac{Y_k}{W_k} \right)^{-1} \cdot \sum_{k=1}^N Y_k = 1 \quad (2)$$

where W_k - is the molecular weight of the species.

The equation for a total energy

$$E_t = \frac{\rho h}{\gamma_\infty M_\infty^2} - p + \frac{1}{2} \rho (u^2 + w^2) \quad (3)$$

The enthalpy of the gas mixture is calculated according to

$$h = \sum_{k=1}^N Y_k h_k, \quad h_k = h_k^0 + \int_{T_0}^T c_{pk} dT - \text{specific enthalpy of } k\text{-th species.}$$

Specific heat at constant pressure for each component c_{pk} is:

$$c_{pk} = C_{pk} / W, \quad C_{pk} = \sum_{i=1}^3 \bar{a}_{ki} T^{(i-1)}$$

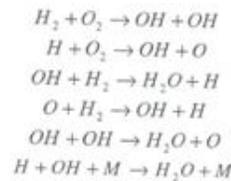
$$\bar{a}_{ki} = a_{ki} T_\infty^{i-1}$$

molar specific heat C_{pk} is given in terms of the fourth degree polynomial with respect to temperature in the JANAF Thermochemical Tables [5].

The system of the equations (1) is written in the conservative, dimensionless form. The flow parameters are $\rho_\infty, u_\infty, w_\infty, T_\infty, h_\infty, W_\infty, R_\infty$ - jet parameters are $\rho_0, u_0, w_0, T_0, h_0, W_0, R_0$. The governing parameters are the entrance parameters, the pressure and total energy are normalized to $\rho_\infty u_\infty^2$, the enthalpy - to $R_0 T_\infty / W_\infty$, the molar specific heat - to R_0 and the considered lengths - to the slot width l .

The coefficient of viscosity is represented in the form of the sum $\mu_t = \mu_l + \mu_t$, where μ_l is defined according to Baldwin-Lomax's algebraic model. Molecular viscosity of a mix is from Wilke's formula.

The chemical reactions of hydrogen (H_2) with air are described on the basis of the Spurr's chemical model [5]:



The
is used
(H_2, O_2)
The
at the en

$W_k = W$

$w = 0$,

the bound
section,
power lay
on the outf

$W_k = W$

$u = 0, Y$

($n = p_0$)

pressure, i
wall the
adiabatic a
upper bot
on the outf
used.

II

The numeri
the two step
second mas
terms is pe
accuracy [1
basis of Gg
function is i
degree. In a
were used a
system of th
the Beam-W
Then it is ne
case of the tl
This problem
pressure thro
is determine
parameter of



Thus, the model of a chemically reacting gas, which is used in the present work, involves seven components: $(H_2, O_2, H_2O, OH, H, O, N_2)$.

The boundary conditions have the following form: at the entrance

$$W_k = W_{k\infty}, \quad p = p_{\infty}, \quad T = T_{\infty}, \quad u = M_{\infty} \sqrt{\frac{\gamma_{\infty} R_0 T_{\infty}}{W_{\infty}}},$$

$$w = 0, \quad Y_k = Y_{k\infty}, \quad x = 0, \quad 0 \leq z \leq H;$$

the boundary layer on the wall is given in the input section, and the profile of velocity approximated by power law; on the slot:

$$W_k = W_{k0}, \quad p = n p_0, \quad T = T_0, \quad w = M_0 \sqrt{\frac{\gamma_0 R_0 T_0}{W_0}},$$

$$u = 0, \quad Y_k = Y_{k0}, \quad z = 0, \quad L_b \leq x \leq L_b + h;$$

($n = p_0 / p_{\infty}$ is the jet pressure ratio, p_0 is the jet pressure, and p_{∞} is the flow pressure); on the lower wall the no-slip condition, for the temperature the adiabatic and constant wall condition are imposed; on the upper boundary the condition of symmetry is assumed; on the outflow the nonreflecting boundary condition [1] is used.

III. METHOD OF THE SOLUTIONS

The numerical solution of the system (1) is calculated by the two steps. The first is defined dynamic parameters and second mass species. The approximation of convection terms is performed on the ENO-scheme of third order accuracy [1,6-7]. The ENO scheme is constructed on the basis of Godunov method, where piecewise polynomial function is defined by the Newton's formula of the third degree. In approximation of derivatives in diffusion terms were used second-order central-difference operators. The system of the finite difference equations were solved by the Beam-Warming method with using matrix sweep. Then it is necessary to define Jacobian matrix which in a case of the thermally perfect gas represents difficult task. This problem is connected by explicit representation of pressure through the unknown parameters. Here pressure is determined by introducing an effective adiabatic parameter of the gas mixture.

$$\bar{\gamma} = \frac{h_{sm}}{e_{sm}}, \quad (4)$$

where $h_{sm} = \sum_{i=1}^N Y_i \int_{T_0}^T c_{p,i} dT$, $e_{sm} = \sum_{i=1}^N Y_i \int_{T_0}^T c_{v,i} dT$ - enthalpy and internal energy of the mixture minus the heat and energy of formation; $T_0 = 293K$ - standard temperature of formation, which allows to write an expression for the pressure

$$p = (\bar{\gamma} - 1) \left[E_i - \frac{1}{2} \rho (u^2 + w^2) - \rho \frac{h_0}{\gamma_{\infty} M_{\infty}^2} \right] + \frac{\rho T_0}{M_{\infty}^2 W}$$

The equations for components are solved by the scalar sweep, where on the first step were included convection and diffusion terms and it was calculated using ENO scheme. In the second step the matrix equation with term ($\dot{W}_k = W_k \dot{\omega}_k$) was solved implicitly. For that the source terms \dot{W}_k was linearized by expansion in a Taylor series.

$$\dot{W}_k^{n+1} = \dot{W}_k^n + \gamma \left(\frac{\partial \dot{W}_k}{\partial Y_m} \Delta Y_m + \frac{\partial \dot{W}_k}{\partial T} \Delta T + \frac{\partial \dot{W}_k}{\partial \rho} \Delta \rho \right)$$

The temperature is found by using the Newton-Raphson iteration from the equations [1].

IV. NUMERICAL RESULTS

The computation was performed on and 241x181 space grid with respect to spatial coordinates. The first was considered the perpendicular injection of a gas into two-dimensional channel without chemical reactions. The parameters of jet and air flow was adopted as [1]: $M_0 = 1, T_0 = 217K$, $P_0 = 1.24MPa$ width of slot 0.0559 cm; $M_{\infty} = 2.9, T_{\infty} = 108K$, $P_{\infty} = 0.0663MPa$. The channel height and length were 7.62 and 15 cm, respectively. The slot was located at a distance of 10 cm from the input section. The results of the numerical experiment were in satisfactory agreement with experimental data and numerical calculations of authors [1,8-9].

In the next, for testing code the perpendicular injection of jet of hydrogen into planar air flow was numerically calculated. Here, the width of slot is 0,0559 cm, jet parameters are $M_0 = 1.1, T_0 = 400 K, P_0 = 1MPa$ and air $M_{\infty} = 3, T_{\infty} = 1300 K, P_{\infty} = 0,25 MPa$, the boundary condition on the wall was adopted constant. The height of the channel is 7,62 cm, and length - 15 cm. The slot was location on distance of 10 cm from entrance. The formation of the product of the reaction is shown in the

fig. 2. In the fig.2 are resulted isolines of species of hydrogen (H_2), oxygen (O_2), water vapor (H_2O), hydroxyl radical (OH). It is visible combustion in the zone of mixture of the hydrogen and flow of air. Numerical experiment showed the zone of combustion is concentrated near wall for adiabatic boundary. Thus the constructed computer code for turbulent supersonic reacting flow allows to study influence parameters to the mixture and combustion.

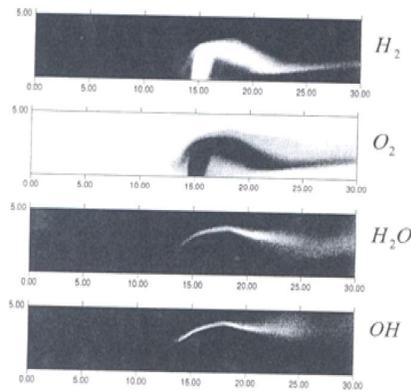


Fig. 2. – Concentration isolines of hydrogen, oxygen, water vapor, hydroxyl radical

REFERENCES

- [1] Beketaeva A.O., Naimanova A.Zh. Numerical simulation of a supersonic flow with transverse injection of jets // Journal of Applied Mechanics and Technical physics, 2004, Vol.45, №3, P.367-374.
- [2] Dean R. Eklund and J. Philip Drummond, NASA Langley Research Center, Hampton, Virginia and H.A. Hassan, North Carolina State University, Raleigh, North Carolina. Calculation of Supersonic Turbulent Reacting Coaxial Jets // AIAA Journal, Vol.28, NO.9, September 1990.
- [3] SUN De-chuan, HU Chun-bo, CAI Ti-min. Computation of Supersonic Turbulent Flowfield with Transverse Injection // Applied Mathematics and Mechanics, English Edition, Vol.23, No 1, Jan 2002, P. 107-113.
- [4] Muhamed Ali, S. Ahmed, A.K.M. Sadrul Islam. The Two-Dimensional Supersonic Flow and Mixing with a Perpendicular Injection in a Scramjet Combustor // Journal of Thermal Science, Vol.12, No.4, 2003, P.372-380.
- [5] Kee R.J., Rupley F.M., Miller J.A. CHEMKIN-II: a Fortran chemical kinetic package for the analysis of gas-phase chemical kinetics // SANDIA Report SAND89-8009, – 1989.
- [6] Harten A., Engquist B., Osher S., Chakravarthy S.R. Uniformly High Order Accurate Non-oscillatory Schemes, III // Journal of Computational Physics. – 1987. – Vol.71. – P.231-303.
- [7] Harten A., Osher S., Engquist B., Chakravarthy S.R. Some Results on Uniformly High-Order Accurate Essentially Non-oscillatory Schemes // Applied Num. Math. – 1986. – Vol.2. – P.347-377.
- [8] J. S. Shuen and S. Yoon, AIAA J., No. 12, 1752-1760 (1989).
- [9] E. H. Weidner and J. Ph. Drummond, "Numerical study of staged fuel injection", AIAA J., 20, No.10, 1426-1431 (1982).

Abstract
the tr
vehic
chara
result
simul
adopt
vehic
was ne
and th
bogic f
establi
and th
introdu
calcula
Throug
neutral
rigid-fl
research
flexible
contrast
results
characte
analysis

Keyw
coupling

With
transport
economy
Since 19
successfu
over the
railways.
developm
increasing
Thus, stu
important
Flexib
dynamics
interactor
flexible be

